THIS PRODUCT LEVEL DOCUMENT HAS BEEN REPRODUCED FROM THE SCHRODER INTERNATIONAL SELECTION FUND AUDITED ANNUAL REPORT. THIS DOCUMENT IS ONLY VALID IN CONJUNCTION WITH THE AUDITED ANNUAL REPORT.

Product Name: Schroder ISF EURO Equity

Legal Entity Identifier: 3YYOQS43D8251JTKU860

Environmental and/or social characteristics

Sustainable investment means an investment in an economic activity that contributes to an environmental or social objective, provided that the investment does not significantly harm any environmental or social objective and that the investee companies follow good governance practices.

Did this financial product have a sustainable investment objective? Yes X It made sustainable investments with an X It promoted Environmental/Social (E/S) environmental objective: % characteristics and while it did not have as its objective a sustainable investment, it had a proportion of 58% of sustainable investments in economic activities that qualify as with an environmental objective in economic activities that qualify as environmentally sustainable under environmentally sustainable under the EU Taxonomy the EU Taxonomy in economic activities that do not with an environmental objective in X qualify as environmentally sustainable economic activities that do not under the EU Taxonomy qualify as environmentally sustainable under the EU Taxonomy with a social objective It made sustainable investments with a It promoted E/S characteristics, but did social objective: % not make any sustainable investments

The **EU Taxonomy** is a classification system laid down in Regulation (EU) 2020/852. establishing a list of environmentally sustainable economic activities. That Regulation does not include a list of socially sustainable economic activities. Sustainable investments with an environmental objective might be aligned with the Taxonomy or not.



To what extent were the environmental and/or social characteristics promoted by this financial product met?

The environmental and/or social characteristics promoted by the Fund were met.

The Fund maintained a higher overall sustainability score than the MSCI European Monetary Union (Net TR) Index, based on the Investment Manager's rating system. This means that the Fund's weighted average score over a rolling six month period up to the end of the reference period was higher than the benchmark's weighted average score over the same period, based on month-end data. This benchmark (which is a broad market index) is not a reference benchmark for the purposes of the environmental and social characteristics promoted by the Fund.

The sustainability score is measured by Schroders' proprietary tool that provides an estimate of the net "impact" that an issuer may create in terms of social and environmental "costs" or "benefits". It does this by using certain indicators with respect to that issuer, and quantifying them positively and negatively to produce an aggregate notional measure of the effect that the relevant underlying issuer may have on society and the environment. It does this using third party data as well as Schroders own estimates and assumptions and the outcome may differ from other sustainability tools and measures. Examples of such indicators are greenhouse gas emissions, water usage, and salaries compared to the living wage.

The result is expressed as an aggregate score of the sustainability indicators for each issuer, specifically a notional percentage (positive or negative) of sales of the relevant underlying issuer. For example, a score of +2% would mean an issuer contributes \$2 of relative notional positive impact (i.e. benefits to society) per \$100 of sales. The sustainability score of the Fund is derived from the scores of all issuers in the Fund's portfolio measured by Schroders' proprietary tool.

The Fund also invested at least 25% of its assets in sustainable investments during the reference period.

The reference period for this Fund is 1 January 2023 to 31 December 2023.

Sustainability indicators measure how the environmental or social characteristics promoted by the financial product are attained.

How did the sustainability indicators perform?

The Fund's sustainability score for the reference period was -0.8% and the benchmark's sustainability score for the reference period was -1.8%.

In each case the sustainability score is calculated as a notional percentage as described above.

During the reference period, the top 5 indicators in Schroders' proprietary tool that contributed positively to the sustainability score of the Fund were:

- Avoided Emissions
- Connectivity
- Contraception
- High Salaries
- Medicine

The Investment Manager monitored compliance with the characteristic to maintain a higher overall

sustainability score than the MSCI European Monetary Union (Net TR) Index by reference to the weighted average sustainability score of the Fund in Schroders' proprietary tool compared against the weighted average sustainability score of the MSCI European Monetary Union (Net TR) Index in Schroders' proprietary tool over a rolling six month period up to the end of the reference period, based on month-end data. The overall sustainability score aggregates the effect of sustainability indicators including but not limited to greenhouse gas emissions, water usage, and salaries compared to the living wage.

The Investment Manager invested 58% of the Fund's assets in sustainable investments. This figure represents the average percentage of sustainable investments during the reference period, based on quarter-end data.

The Investment Manager monitored compliance with the characteristic to invest at least 25% of its assets in sustainable investments by reference to the sustainability score of each asset in Schroders' proprietary tool. Compliance with this was monitored daily via our automated compliance controls.

The Fund also applied certain exclusions, with which the Investment Manager monitored compliance on an ongoing basis via its portfolio compliance framework.

• ...and compared to previous periods?

Sustainable investments

This table details the percentage of assets invested in sustainable investments, year on year.

Period	Fund (%)
Jan 2023 - Dec 2023	58
Aug 2022 - Dec 2022	56

Sustainability score

This table details the Fund's and benchmark's sustainability score, year on year.

Period	Fund (%)	Benchmark (%)
Jan 2023 - Dec 2023	-0.8	-1.8
Jan 2022 - Dec 2022	-1.5	-2.3

For 2022 the percentage of sustainable investments was calculated as an average over the last four months of the reference period. For 2023 the percentage is calculated as an average based on quarterend data.

• What were the objectives of the sustainable investments that the financial product partially made and how did the sustainable investment contribute to such objectives?

In respect of the proportion of the Fund's portfolio that was invested in sustainable investments, each sustainable investment demonstrated a net positive effect across a range of environmental or social objectives, as scored by Schroders' proprietary tool.

The objectives of the sustainable investments that the Fund made included, but were not limited to:

- Avoided Emissions: the estimated environmental benefits of companies that enable system-or economy-wide reductions in carbon emissions;
- Connectivity: the estimated societal benefits from companies' that enable or support the connection of communities through telecommunication services;
- Contraception: the estimated societal benefits attained from the production and supply of

contraceptives. Assigned in proportion to company market share of global revenue;

- High Salaries: the estimated societal benefit of paying staff above local living wages (for regions in which they operate). Assigned in proportion to the surplus companies are paying employees compared to the average living wage; and
- Medicine: the estimated societal benefits arising from the additional social value the sale of such products and services exhibits of the wider economy. Assigned in proportion to the company's involvement in the healthcare value chain and proportion of company market share to global sub-sector revenue.

The above examples of the objectives of the sustainable investments that the Fund made during the reference period are based on the most significant objectives at each quarter-end. Other objectives may have applied during the reference period.

impacts are the most significant negative impacts of investment decisions on sustainability factors relating to environmental.

social and employee

matters, respect for human rights, anti-

corruption and antibribery matters.

Principal adverse

• How did the sustainable investments that the financial product partially made not cause significant harm to any environmental or social sustainable investment objective?

The Investment Manager's approach to not causing significant harm to any environmental or social sustainable investment objective included the following:

- Firm-wide exclusions applied to Schroders funds. These relate to international conventions on cluster munitions, anti-personnel mines, and chemical and biological weapons. A detailed list of all companies that are excluded is available at https://www.schroders.com/en/sustainability/active-ownership/group-exclusions/.
- Schroders became a signatory to the UN Global Compact (UNGC) principles on 6 January 2020. Until July 2023, the Fund excluded companies in violation of the UNGC principles from the portion of the portfolio in sustainable investments, as Schroders considers violators cause significant harm to one or more environmental or social sustainable investment objectives. The areas determining whether an issuer is an UNGC violator include issues that are covered by the OECD Guidelines for Multinational Enterprises and the UN Guiding Principles on Business and Human Rights, such as human rights, bribery and corruption, labour rights, child labour, discrimination, health and safety, and collective bargaining. The list of UNGC violators is provided by a third party and compliance with the list was monitored via our automated compliance controls. Schroders may have applied certain exceptions to the list during this period.
- From July 2023, the Fund excluded companies that were assessed by Schroders to have breached one or more 'global norms' thereby causing significant environmental or social harm; these companies comprised Schroders' 'global norms' breach list. Schroders' determination of whether a company had been involved in such a breach considered relevant principles such as those contained in the UN Global Compact (UNGC) principles, the OECD Guidelines for Multinational Enterprises and the UN Guiding Principles on Business and Human Rights. The 'global norms' breach list may be informed by assessments performed by third party providers and by proprietary research, where relevant to a particular situation. In exceptional circumstances a derogation may have been applied in order to allow the Fund to continue to hold a company on Schroders' 'global norms' breach list, for example where the stated investment strategy of the Fund may otherwise be compromised. Any such company was not categorised as a sustainable investment.
- Firm-wide exclusions also applied to companies that derived revenues above certain thresholds from activities related to tobacco and thermal coal, especially tobacco production, tobacco value chain

(suppliers, distributors, retailers, licensors), thermal coal mining and coal fired power generation.

- The Fund also applied certain other exclusions.
- Further information on all of the Fund's exclusions is to be found on the Fund's webpage, accessed via https://www.schroders.com/en/lu/private-investor/qfc.

How were the indicators for adverse impacts on sustainability factors taken into account?

Where the Investment Manager set levels in relation to the indicators for adverse impacts on sustainability factors, compliance with these thresholds was monitored on an ongoing basis via its portfolio compliance framework. Investee companies in breach of these levels were not eligible to be considered as a sustainable investment.

For example, until July 2023 the Fund excluded companies in violation of the UNGC principles (principal adverse impact (PAI) 10) from the portion of the portfolio in sustainable investments. The list of UNGC violators is provided by a third party and compliance with the list was monitored via our automated compliance controls. Schroders may have applied certain exceptions to this list.

From July 2023 the Fund excluded companies that were assessed by Schroders to have breached one or more 'global norms' thereby causing significant environmental or social harm; these companies comprised Schroders' 'global norms' breach list. Schroders' 'global norms' breach list covers: PAI 7 (Activities negatively affecting biodiversity-sensitive areas), PAI 8 (Emissions to water), PAI 9 (Hazardous waste and radioactive waste ratio), PAI 10 (Violations of UN Global Compact principles and OECD Guidelines for Multinational Enterprises), PAI 11 (Lack of processes and compliance mechanisms to monitor compliance with UN Global Compact principles and OECD Guidelines for Multinational Enterprises) and PAI 16 (Investee countries subject to social violations).

In addition the Fund excluded companies that were deemed to contribute significantly to climate change (related to PAIs 1, 2 and 3 covering GHG emissions). The thresholds that were applied were companies deriving >10% revenue from thermal coal mining and >30% revenue from coal power generation. The Fund may have applied stricter thresholds, as disclosed on the website. Compliance with these exclusions was monitored via our automated compliance controls.

In other areas Schroders set principles of engagement. We have aligned each of the PAIs to one of Schroders six core engagement themes. We summarise below the thresholds that apply and the engagement actions we have for each:

Climate Change

PAIs 1, 2, 3, 4, 5, 6 and PAI 4 in Table 2 relate to the Engagement Blueprint theme of Climate Change. Details of our Engagement Blueprint can be found here: (Link https://mybrand.schroders.com/m/3222ea4ed44a1f2c/original/schroders-engagement-blueprint.pdf). We engage to understand how companies are responding to the challenges climate change may pose to their long-term financial position. Through our engagement activity we seek to understand different areas, such as the speed and scale of emission reduction targets and steps being taken to meet climate goals.

Biodiversity and Natural Capital

PAIs 7, 8 and 9 align to the Engagement Blueprint theme of Biodiversity and Natural Capital. We recognise the importance of all companies assessing and reporting on their exposure to natural

capital and biodiversity risk. We focus our engagement on improving disclosure around a number of themes such as deforestation and sustainable food and water.

Human Rights

PAIs 10 and 14 relate to the Engagement Blueprint theme of Human Rights. There is increasing pressure on the role that businesses can and should play to respect human rights. We understand the higher operational and financial risks, and the reputational risk that human rights controversies cause. Our engagement focuses on three core stakeholders: workers, communities and customers.

Human Capital Management

PAIs 11, 12 and 13 align to the Engagement Blueprint theme of Human Capital Management. We identify human capital management as a priority issue for engagement, noting that people in an organisation are a significant source of competitive advantage and that effective human capital management is essential to drive innovation and long-term value creation. We also recognise a number of links between high standards of human capital management and the achievement of the Sustainable Development Goals (SDGs). Our engagement activities address themes such as health and safety, corporate culture and investment into the workforce.

Diversity and Inclusion

PAIs 12 and 13 relate to the Engagement Blueprint theme of Diversity and Inclusion. Improving disclosure on board diversity and the gender pay gap are two of the priority objectives outlined in our Engagement Blueprint. We request that companies implement a policy that requires each board vacancy to consider at least one or more diverse candidates. Our engagement approach also addresses diversity of the executive management, the workforce and in the value chain.

Corporate Governance

PAIs 12, 13 and PAI 4 in Table 3 align to the Engagement Blueprint theme of Corporate Governance. We engage with companies to seek to ensure businesses act in the best interest of shareholders and other key stakeholders. We also recognise that, in most cases, in order to see progress and performance on other material Environmental, Social and Governance (ESG) issues, strong governance structures need to first be in place. We therefore engage on a number of corporate governance aspects such as executive remuneration, boards and management, and strategy.

Were sustainable investments aligned with the OECD Guidelines for Multinational Enterprises and the UN Guiding Principles on Business and Human Rights? Details:

The portion of the portfolio in sustainable investments were aligned with the OECD Guidelines for Multinational Enterprises and the UN Guiding Principles on Business and Human Rights.

Until July 2023, we used a list of companies that were deemed to violate the UN Global Compact (UNGC) Principles, as provided by a third party. Issuers on that list were not categorised as sustainable investments. The areas considered when determining whether an issuer is a UNGC violator included those covered by the OECD Guidelines for Multinational Enterprises and the UN Guiding Principles on Business and Human Rights, such as human rights, bribery and corruption, labour rights, child labour, discrimination, health and safety, and collective bargaining.

From July 2023, companies on Schroders' 'global norms' breach list were not categorised as sustainable investments. Schroders' determination of whether a company should be included on

such list considered the OECD Guidelines for Multinational Enterprises and the UN Guiding Principles on Business and Human Rights, among other relevant principles. The 'global norms' breach list was informed by third party providers and proprietary research, where relevant.

The EU Taxonomy sets out a "do not significant harm" principle by which Taxonomy-aligned investments should not significantly harm EU Taxonomy objectives and is accompanied by specific Union criteria.

The "do no significant harm" principle applies only to those investments underlying the financial product that take into account the Union criteria for environmentally sustainable economic activities. The investments underlying the remaining portion of this financial product do not take into account the Union criteria for environmentally sustainable economic activities.

Any other sustainable investments must also not significantly harm any environmental or social objectives.



How did this financial product consider principal adverse impacts on sustainability factors?

The Investment Manager's approach to considering principal adverse impacts on sustainability factors differs depending on the relevant indicator. Some indicators were considered via the application of exclusions, some were considered via the investment process and some via engagement. Further details on how these have been considered during the reference period are detailed below.

PAIs were considered as part of pre-investment through the application of exclusions. These included: Schroders exclusions regarding:

- Controversial weapons: PAI 14 (Exposure to controversial weapons (anti-personnel mines, cluster munitions, chemical weapons and biological weapons).
- UNGC violators: PAI 10 (Violations of UN Global Compact principles and OECD Guidelines for Multinational Enterprises) and from July 2023 Schroders' 'global norms' breach list, which covers: PAI 7 (Activities negatively affecting biodiversity-sensitive areas), PAI 8 (Emissions to water), PAI 9 (Hazardous waste and radioactive waste ratio), PAI 10 (Violations of UN Global Compact principles and OECD Guidelines for Multinational Enterprises), PAI 11 (Lack of processes and compliance mechanisms to monitor compliance with UN Global Compact principles and OECD Guidelines for Multinational Enterprises) and PAI 16 (Investee countries subject to social violations).
- Companies that derived revenues above certain thresholds from activities related to thermal coal, that were deemed by the investment manager to contribute significantly to climate change were excluded from the investible universe: PAIs 1, 2, 3, 4 and 5 (Greenhouse gas emissions).

During the reference period, PAIs were also considered through integration in the investment process. As part of the issuer level due diligence process, via company analysis from meetings with management teams and on desk analysis of annual reports and statements, several PAIs were considered. These were considered alongside PAIs from Schroders' proprietary tool which incorporated several as a component of its scoring methodology.

PAIs were also considered post-investment through engagement where the Investment Manager engaged in line with the approach and expectations set out in Schroders Engagement Blueprint, which outlines our approach to active ownership. Over the period our engagements covered a range of topics, including biodiversity challenges in the Energy sector, and climate & Net Zero commitments for held companies within the Utilities sector. These engagements related to PAIs 7 (Negatively affecting biodiversity-sensitive areas) and 1, 2, 3 and 5(GHG emissions, Carbon Footprint, GHG intensity of

investee company and Share of non-renewable energy consumption and production.

Our approach is subject to ongoing review, particularly as the availability, and quality, of PAI data evolves.

Engagement Theme	# Issuers
Climate Change	25
Corporate Governance	18
Natural Capital and Biodiversity	7
Human Capital Management	5
Human Rights	4
Diversity and Inclusion	4

The engagements shown relate to engagements with companies and issuers.

Our approach is subject to ongoing review, particularly as the availability, and quality, of PAI data evolves.



What were the top investments of this financial product?

During the reference period the top 15 investments were:

The list includes the investments constituting the greatest proportion of investments of the financial product during the reference period which is: 1 Jan 2023 to 31 Dec 2023

Largest Investments	Sector	% Assets	Country
COMPAGNIE FINANCIERE RICHEMONT SA CHF1 (REGISTERED)	Consumer Discretionary	4.89	Switzerland
QIAGEN NV EUR0.01	Health Care	3.75	United States
AMADEUS IT GROUP SA CLASS A EUR0.01	Consumer Discretionary	3.53	Spain
BAYER AG NPV (REGISTERED)	Health Care	3.46	Germany
SAAB AB SEK16 SERIES 'B'	Industrial	3.38	Sweden
KNORR-BREMSE AG NPV	Industrial	3.14	Germany
ASM INTERNATIONAL NV EUR0.04	Information Technology	3.02	Netherlands
KONINKLIJKE PHILIPS NV EUR0.20	Health Care	2.91	Netherlands
ACCOR SA EUR3	Consumer Discretionary	2.85	France
INTESA SANPAOLO SPA EUR0.52	Financial	2.75	Italy
SKF AB SERIES 'B' NPV (POST SPLIT)	Industrial	2.61	Sweden
PERNOD-RICARD SA EUR1.55	Consumer Staples	2.57	France
AIRBUS SE EUR1 (FRENCH LISTING)	Industrial	2.52	France
CAIXABANK SA EUR1	Financial	2.43	Spain
BANK OF IRELAND GROUP PLC NPV	Financial	2.30	Ireland

The list above represents the average of the Fund's holdings at each quarter-end during the reference period.

The largest investments and % of assets referred to above are derived from the Schroders Investment Book of Record (IBoR) data source. The largest investments and % of assets detailed elsewhere in the Audited Annual Report are derived from the Accounting Book of Record (ABoR) maintained by the administrator. As a result of these differing data sources, there may be differences in the largest investments and % of assets due to the differing calculation methodologies of these alternative data sources.



What was the proportion of sustainability-related investments?

Asset allocation describes the share of investments in specific assets.

• What was the asset allocation?

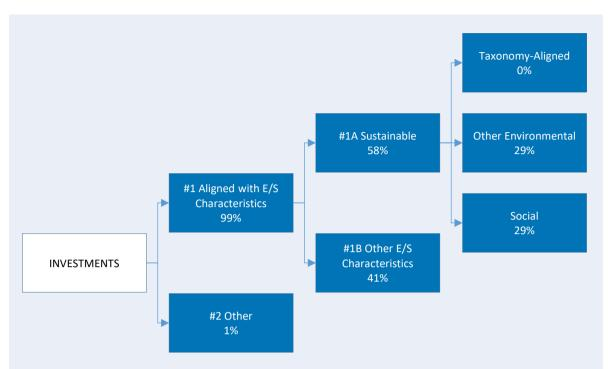
The Fund's investments that were used to meet its environmental or social characteristics are summarised below.

#1 Aligned with E/S characteristics includes the Fund's assets that were used to attain the environmental or social characteristics, which is equal to 99%. The Fund maintained a higher overall sustainability score than the MSCI European Monetary Union (Net TR) Index and so the Fund's investments that were scored by Schroders' proprietary sustainability tool are included within #1 on the basis that they contributed to the Fund's sustainability score (whether such individual investment had a positive or a negative score). The percentage in #1 Aligned E/S characteristics represents the average during the reference period, based on quarter-end data. Also included within #1 is the proportion of assets that was invested in sustainable investments, as indicated in #1A.

The sustainability score is measured by Schroders' proprietary tool that provides an estimate of the net "impact" that an issuer may create in terms of social and environmental "costs" or "benefits". It does this by using certain indicators with respect to that issuer, and quantifying them positively and negatively to produce an aggregate notional measure of the effect that the relevant underlying issuer may have on society and the environment. Examples of such indicators are greenhouse gas emissions, water usage, and salaries compared to the living wage.

The Fund invested 58% of its assets in sustainable investments. This percentage represents the average during the reference period, based on quarter-end data. Within this, 29% was invested in sustainable investments with an environmental objective and 29% was invested in sustainable investments with a social objective. The percentage of sustainable investments with an environmental objective and the percentage of sustainable investments with a social objective may not sum to the percentage of sustainable investments, due to rounding. In respect of the proportion of the Fund's portfolio that was invested in sustainable investments, each sustainable investment demonstrated a net positive effect across a range of environmental or social objectives, as scored by Schroders' proprietary tool. A sustainable investment is classified as having an environmental or social objective depending on whether the relevant issuer has a higher score in Schroders' proprietary tool relative to its applicable peer group for its environmental indicators or its social indicators. In each case, indicators are comprised of both "costs" and "benefits".

#2 Other includes cash, which was treated as neutral for sustainability purposes. #2 also includes investments that were not scored by Schroders' proprietary sustainability tool and so did not contribute towards the Fund's sustainability score.



#1 Aligned with E/S Characteristics includes the investments of the financial product used to attain the environmental or social characteristics promoted by the financial product

#2 Other includes the remaining investments of the financial product which are neither aligned with the environmental or social characteristics, nor are qualified as sustainable investments

The category **#1 Aligned with E/S Characteristics** covers:

- The sub-category **#1A Sustainable** covers environmentally and socially sustainable investments
- The sub-category **#1B Other E/S Characteristics** covers investments aligned with the environmental or social characteristics that do not qualify as sustainable investments

• In which economic sectors were the investments made?

During the reference period investments were made in the following economic sectors:

Sector	Sub-Sector	% Assets
Industrial	Capital Goods	18.44
Consumer Discretionary	Consumer Services	7.29
Consumer Discretionary	Consumer Durables & Apparel	6.80
Consumer Discretionary	Automobiles & Components	1.54
Consumer Discretionary	Consumer Discretionary Distribution & Retail	1.14
Health Care	Pharmaceuticals, Biotechnology & Life Sciences	9.01
Health Care	Health Care Equipment & Services	5.93
Financial	Banking	9.78
Financial	Financial Services	2.22
Financial	Insurance	2.13
Information Technology	Semiconductors & Semiconductor Equipment	7.80
Information Technology	Software & Services	2.31
Consumer Staples	Food, Beverage & Tobacco	4.11
Consumer Staples	Household & Personal Products	2.02
Consumer Staples	Consumer Staples Distribution & Retail	1.40
Communication Services	Media & Entertainment	4.49
Communication Services	Telecommunication Services	1.54
Materials	Materials	5.51
Utilities	Utilities	2.41
Energy	Oil & Gas Refining & Marketing	1.39
Energy	Oil & Gas Exploration & Production	0.88
Cash	Cash	1.17
Real Estate	Real Estate Management & Development	0.68

The list above represents the average of the Fund's holdings at each quarter-end during the reference period.

The % of assets and sector classifications aligned to economic sectors referred to above are derived from the Schroders Investment Book of Record (IBoR) data source. The % of assets and sector classifications aligned to economic sectors detailed elsewhere in the Audited Annual Report are derived from the Accounting Book of Record (ABoR) maintained by the administrator. As a result of these differing data sources, there may be differences in the % of assets and sector classifications aligned to economic sectors, due to the differing calculation methodologies and data availability of these alternative data sources.



To what extent were the sustainable investments with an environmental objective aligned with the EU Taxonomy?

There was no extent to which the Fund's investments (including transitional and enabling activities) with an environmental objective were aligned with the EU Taxonomy. Taxonomy alignment of this Fund's investments has therefore not been calculated and has as a result been deemed to constitute 0% of the Fund's portfolio.

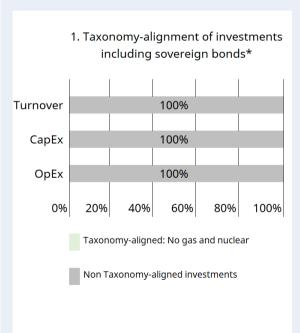
• Did the financial product invest in fossil gas and/or nuclear energy related activities complying with the EU Taxonomy¹?

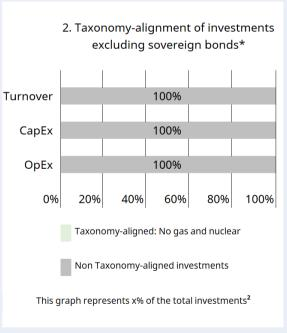
Yes:	
In fossil gas	In nuclear energy
X No	

Taxonomy-aligned activities are expressed as a share of:

- **turnover** reflecting the share of revenue from green activities of investee companies
- capital expenditure (CapEx) showing the green investments made by investee companies, e.g. for a transition to a green economy.
- operational expenditure (OpEx) reflecting green operational activities of investee companies.

The graphs below show in green the percentage of investments that were aligned with the EU Taxonomy. As there is no appropriate methodology to determine the Taxonomy-alignment of sovereign bonds*, the first graph shows the Taxonomy-alignment in relation to all the investments of the financial product including sovereign bonds, while the second graph shows the Taxonomy-alignment only in relation to the investments of the financial product other than sovereign bonds.





*For the purpose of these graphs, 'sovereign bonds' consist of all sovereign exposures

¹ Fossil gas and/or nuclear related activities will only comply with the EU Taxonomy where they contribute to limiting climate change ("climate change mitigation") and do no significant harm to any EU Taxonomy objective - see explanatory note in the left hand margin. The full criteria for fossil gas and nuclear energy economic activities that comply with the EU Taxonomy are laid down in Commission Delegated Regulation (EU) 2022/1214.

²As there is no Taxonomy-alignment, there is no impact on the graph if sovereign bonds are excluded (i.e. the percentage of Taxonomy-aligned investments remains 0%) and the Management Company therefore believes that there is no need to mention this information.

Enabling activities

directly enable other activities to make a substantial contribution to an environmental objective

Transitional activities are economic activities for which low-carbon alternatives are not yet available and that have greenhouse gas emission levels corresponding to the best performance.

• What was the share of investments made in transitional and enabling activities?

As per the above, the share of investments by the Fund in transitional and enabling activities has been deemed to constitute 0% of the Fund's portfolio.

 How did the percentage of investments that were aligned with the EU Taxonomy compare with previous reference periods?

This question is not applicable.



are sustainable investments with an environmental objective that do not take into account the criteria for environmentally sustainable economic activities under Regulation (EU) 2020/852.



What was the share of sustainable investments with an environmental objective not aligned with the EU Taxonomy?

The share of sustainable investments with an environmental objective that were not aligned with the EU Taxonomy was 29%.



What was the share of socially sustainable investments?

The share of sustainable investments with a social objective was 29%.



What investments were included under "other", what was their purpose and were there any minimum environmental or social safeguards?

#2 Other includes cash, which was treated as neutral for sustainability purposes. #2 also includes investments that were not scored by Schroders' proprietary sustainability tool and so did not contribute towards the Fund's sustainability score.

Minimum safeguards were applied where relevant to investments and derivatives by restricting (as appropriate) investments in counterparties where there were ownership links or exposure to higher risk countries (for the purpose of money laundering, terrorist financing, bribery, corruption, tax evasion and sanctions risks). A firm-wide risk assessment considers the risk rating of each jurisdiction; which includes reference to a number of public statements, indices and world governance indicators issued by the UN, the European Union, the UK Government, the Financial Action Task Force and several Non-Government Organisations (NGOs), such as Transparency International and the Basel Committee.

In addition, new counterparties were reviewed by Schroders' credit risk team and approval of a new counterparty was based on a holistic review of the various sources of information available, including, but not limited to, quality of management, ownership structure, location, regulatory and social environment to which each counterparty is subject, and the degree of development of the local banking system and its regulatory framework. Ongoing monitoring was performed through a Schroders' proprietary tool, which supports the analysis of a counterparty's management of environmental, social and governance trends and challenges.

Schroders' credit risk team monitored the counterparties and during the reference period, to the extent counterparties were removed from the approved list for all funds in line with our policy and compliance requirements, such counterparties were ineligible for use by the Fund in respect of any relevant investments from the date they were removed.



What actions have been taken to meet the environmental and/or social characteristics during the reference period?

The actions taken during the reference period to meet the environmental and social characteristics promoted by the Fund were the following:

- The Investment Manager applied sustainability criteria when selecting investments for the Fund;
- The Investment Manager considered the sustainability score of the Fund and of individual investments when selecting the assets held by the Fund;
- The Investment Manager utilised a Schroders' proprietary tool to help assess good governance practices of investee companies; and
- The Investment Manager undertook engagements covering one or more of the six priority themes set out in our Engagement Blueprint (link

https://mybrand.schroders.com/m/3222ea4ed44a1f2c/original/schroders-engagement-blueprint.pdf). A summary of the Fund's engagement activity, including the number of issuers engaged with and the related theme, is shown above in the question 'How did this financial product consider principal adverse impacts on sustainability factors?'. Through our engagement activities, we build relationships and have a two-way dialogue with our investee companies.



How did this financial product perform compared to the reference benchmark?

Reference

No index was designated as a reference benchmark for the purpose of attaining the environmental or

benchmarks are indexes to measure whether the financial product attains the environmental or social characteristics that they promote.

social characteristics promoted by the Fund.

• How does the reference benchmark differ from a broad market index?

This question is not applicable.

• How did this financial product perform with regard to the sustainability indicators to determine the alignment of the reference benchmark with the environmental or social characteristics promoted?

This question is not applicable.

• How did this financial product perform compared with the reference benchmark?

This question is not applicable.

• How did this financial product perform compared with the broad market index?

This question is not applicable.